
Name

Read each word.

Find the base word.

Write the base word on the line.



- I. hiked
- 2. skipped

3. planning

4. shopping

5. cried

6. liking

7. baking

8. boxes

Find the word that makes sense in the sentences below. Mark the space to show your answer.

- 9. Sam is _____ than Luke.

 - o fast
 - → faster
 - fasting


- I 0. Mia is the _____ person
 - I know.
 - kinder
 - kind
 - kindest



Home Activity Your child identified base words with -ed and -ing endings, as in tried and trying. Read with your child, looking for words with -ed and -ing endings. Have your child pronounce the words and identify the base words.

Pick a word from the box to finish each sentence. **Write** the word on the line.

bases cheers field plate sailed threw



I . Glenn looked at the players on the	
--	--

2. He stepped up to th	e	and waited for
the pitch.		

3. The pitcher	the ball.

4. Glenn swung	, and the ball $_{-}$	to left	field.
----------------	-----------------------	---------	--------

5. He raced around the	

6. He could hear th	е	of the fans



Home Activity Your child used lesson vocabulary words to complete sentences. Ask your child to use the words to write a poem or song about baseball. Help your child write his or her ideas. Encourage your child to perform the piece for other family members.

Name		Josh Gibson
Read the story. Follow the directions.		
Rita and Will both love to play sports, but they do not like the same ones. Rita plays soccer. She enjoys the game because she likes to run. Will likes basebo doesn't like to run much. He likes to hit th		Rita, Will
 I. Underline the part of the story that to are alike. 2. Write the name of the person who likes soccer. 	ells how Rit	a and Will
3. Write the name of the person who likes baseball.		
4. Write a sentence to compare and co feel about running.	ntrast how	Rita and Will
Use what you know about sports. Think of List another sport that Rita and Will might		you read.
5. Rita		
6. Will		



© Pearson Education, Inc., 2

Home Activity Your child read a story and answered questions to compare and contrast two characters and their favorite sports. Ask your child to think about two games or activities he or she enjoys. Discuss what your child likes about them. Ask your child to tell how the activities are alike and different.

Writing • Realistic Story



Running Like Jesse Owens

Rayshaun took his place on the track for the next running event, the 100-meter dash. He thought about his hero, Jesse Owens, who also ran track in high school. Over 80 years ago, Owens tied the world record for the 100-meter dash several times with a time of 9.4 seconds. Rayshaun's best time was 9.8. Could he tie Owen's record today?

The starting gun went off! The runners raced down the track. Rayshaun tried to do his best.

When Rayshaun crossed the finish line, the clock showed 9.7 seconds. Rayshaun had taken a tenth of a second off of his time. He was even closer to Owen's record!

Key Features of a Realistic Story

- Characters and setting seem real.
- · Characters do things that could really happen.
- The story has a beginning, middle, and end.

Inflected Endings

Spelling Words									
tried	trying	planned	planning	liked	liking				
skipped	skipping	heavier	heaviest	lighter	lightest				

Write the missing list word. It rhymes with the underlined word.

- I. I kept tripping as I was _____ rope.
- 2. I would have _____ to have <u>biked</u> this afternoon.
- 3. Have you _____ this <u>fried</u> chicken?
- **4.** The new car belt is <u>tighter</u> and ______.
- **5.** Mom is _____ on <u>canning</u> some tomatoes.
- **6.** Flying is something that is worth ______.

Write the missing list word that combines the words shown.

- 7. more + heavy ______ 8. more + light _____
- 9. most + heavy _____ 10. most + light _____



Home Activity Your child is learning to spell words with inflected endings. Point to a spelling word. Have your child pronounce and spell the base word and tell whether the base word changed when the ending was added.

Name Find a word that is a homophone in each sentence. Write the word and its homophone on the line below.	
I. Did you know that today is my birthday?	rekonszer égypet szádálták él tölkönnek éljább észált.
2. We have eight members in the band.	
3. Look who just walked through that door!	
4. For the costume party, Mark dressed up as a knight.	
Read the pair of sentences. Write the correct word from the box on the line.	

5. a. I need a new _____ of shoes.

b. My favorite fruit to eat is a ______.

© Pearson Education, Inc

pair/pear



Home Activity Your child learned about words that sound the same but are spelled differently. Have your child look for homophones in some of his or her favorite storybooks.

Using Capital Letters

Days of the week, months of the year, and holidays begin with capital letters.

This year the **Fourth of July** is on **Wednesday**.

Titles for people begin with capital letters.

Mrs. D. J. Davis invited us to a picnic.

Find the words that need capital letters. Write the words correctly on the line.

I. On monday, \	we went to mr.	Jung's grocer	y store.	

2.	Mom	and	ms.	Jones	made	potato	salad	on 1	tuesda	у.

3.	dr.	Webb	marched	l in the	parade	on ind	epende	ence d	lay.	

4. T	he fo	urth o	fjuly	is ano	ther r	name f	for ir	ndepend	ence d	ay.

5.	I wish there were parades in june and august too.



Home Activity Your child learned about using capital letters. Find a calendar. Ask your child to write the names of the days of the week. Remind him or her to use capital letters.

Story Chart

Title _____

Characters

Setting

Beginning

Middle

End of Story

© Pearson Education. Inc.



Home Activity Your child is learning to write stories, poems, brief reports, nonfiction paragraphs, letters, and other products this year. Ask what your child is writing this week

Name	00	วอแ นเมอบแ
You will be presenting a visual display to help a Week, Why are sports traditions important in a steps to help you plan your visual display.		
Step I- Choose which information is interesting to share.	ng to you that you w	ould like
Step 2- Organize the information from Step I headings to tell about each group.	I into groups. Create)
My poster headings are		
Step 3- List what type of art you would like to	include on your pos	ster.

Step 4- Present the visual display to the class.

Inflected Endings

Read the word puzzle. **Circle** the three words that are spelled wrong. **Write** the words correctly.

Everyone tryed to be first in line.

A girl who skiped rope was first. She is smiling.

A girl who likked wearing bows in her hair is behind a girl who is crying.

Who is last in line?

(Answer: the girl wearing bows in her hair)

Spelling	words
tried	skipped
trying	skipping
planned	heavier
planning	heaviest
liked	lighter

liking

lightest

Circle the word that is spelled correctly.

- 4. planing planning plainning
- 5. heavier heavyer hevier
- **6.** litest lightest lightest
- **7.** tryying trying tring
- 8. liking likeing likking
- 9. skipped skipped
- 10. lighter lighter ligter

Frequently Misspelled Words

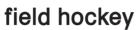
don't they're there's


© Pearson Education.



Home Activity Your child is learning to spell words with inflected endings. Pronounce a base word. Ask your child to spell the corresponding *-ed* and *-ing* words.







ice hockey

Look for ways in which ice hockey is like field hockey. List one way they are alike.

Ι.	

Look for ways in which ice hockey is **not** like field hockey. List two ways they are different.

_



© Pearson Education, Inc., 2

Home Activity Your child described ways in which two sports are alike and different. Use magazines, the newspaper, or the Internet to locate pictures of two other sports, such as soccer and football. Ask your child to name similarities and differences between the two sports.

Using Capital Letters

Mark the letter of the word or words that complete each sentence and show the correct use of capital letters.

1.	On, our teacher had a surprise for us. O A monday B Monday C january
2.	 brought in many small trees. A mr. fisk B mr. Fisk C Mr. Fisk
3.	People plant trees on the last Friday in A April B april C Wednesday
4.	He told us it was A arbor Day B Arbor Day C Arbor day
5.	 and other parents helped us plant the trees. A Mrs. Sloan B mrs. sloan C mrs. Sloan
6.	On, I showed Grandma the trees. O A september B saturday C Saturday



Home Activity Your child prepared for taking tests on using capital letters. Look through a newspaper article together. Ask your child to circle days of the week, months, holidays, or titles of people.